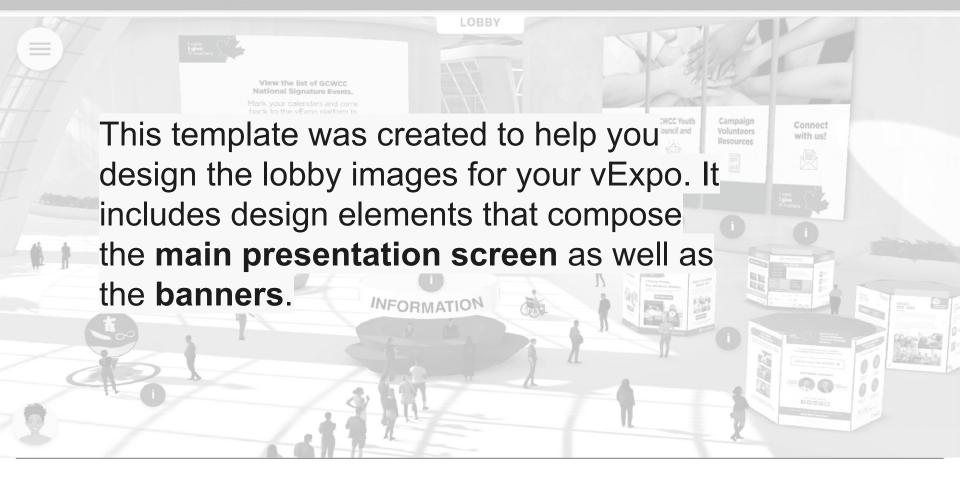
Lobby Image Specs & Templates

vExpo Virtual Event Platform







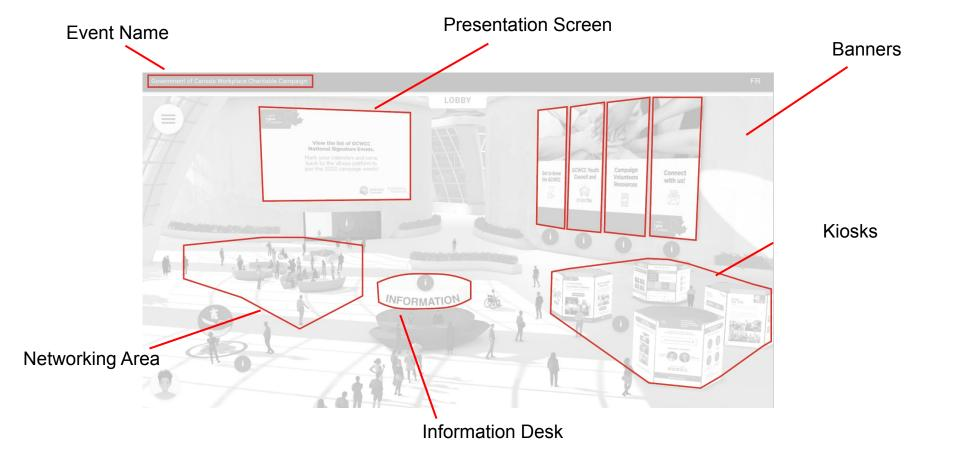


Customizable Lobby Elements

The vExpo includes customizable elements that can be changed by the event host, through the vBuilder. The section below lists the customizable elements.













Main Presentation Screen



3120px x 1760px (PNG format)

This image will be used to invite participants to **join** the main presentation / webcast. We recommend including the following call to action as part of the design: Join the webcast

Examples of what the button text could be:

- Join Webcast
 - Join Now
- Join Live Event

LOBBY

We strongly recommend the following specs and general rules:

Join Button Size

332 px

1220 px

The **join** button should be easy to recognize as soon as you enter the vExpo. This way, users will immediately understand where to click to join the main event.



Typefaces Font Size

Gerogia Aa123 - Bold

120pt - 180pt

Aa123 - Regular

Helvetica 120pt - 180pt

Aa123 - Bold

Aa123 - Regular

Arial 120pt - 180pt

Aa123 - Bold

Aa123 - Regular

Lato 120pt - 180pt

Aa123 - Bold

Aa123 - Regular

Font

The recommended font size for the banners and main presentation screen should be between 120 pt and 180 pt.

We have also compiled examples of useful fonts.




Main Presentation Screen - Template







Main Presentation Screen Example





We recommend adding an image that shows a person **presenting/ talking**. This will be helpful to help users know where the main presentation is going to happen.



Recommendation




We recommend adding the date and time of the event on the main presentation screen.

Ex. Dec 3, 2021



Additional Design Example



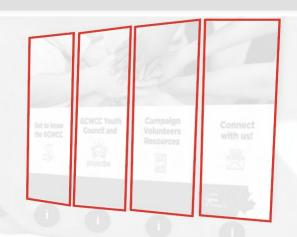


Banners

(4 banners)

The banners images can be used for different purposes, including but not limited to:

- Decorative imagery or text (e.g Join the conversation on Twitter using #GCDigital)
- Link to a website (e.g award winners on a website)
- 3. Invite people to join breakout sessions.





FR

We recommend 4 banners only.

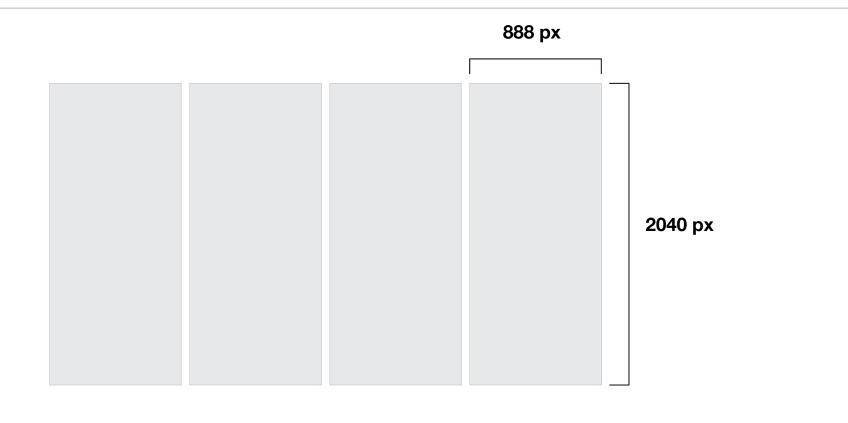
Avoid duplication. Do not use banners to link to content that can already be accessed from elsewhere in the vExpo. Banners are meant to add branding/design elements or link to additional information.







Banner Specs





Canada

Typefaces Font Size

Gerogia Aa123 - Bold 120pt - 180pt

Aa123 - Regular

Helvetica

120pt - 180pt

Aa123 - Bold

Aa123 - Regular

Arial

120pt - 180pt

Aa123 - Bold

Aa123 - Regular

Lato

120pt - 180pt

Aa123 - Bold

Aa123 - Regular

Font

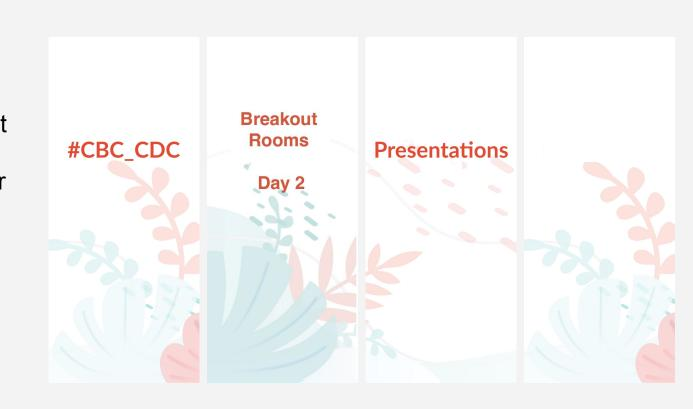
The recommended font size for the banners and main presentation screen should be between 120 pt and 180 pt.

We have also compiled examples of useful fonts.



Color Contrast

When designing the banners, it is important to take into consideration the color contrast between the background and text color to ensure the content is visible.



Color Contrast

Some useful tools we constantly make use of to achieve the correct color contrast between the background and text.

